Company Number 06172239





Contents

| Introduction & Highlights | 2 |
|--|----|
| Chairman's Statement | 3 |
| Operational & Financial Review | 4 |
| Board of Directors and Senior Managers | 6 |
| Report of the Directors | 7 |
| Directors' Remuneration Report | 9 |
| Statement of the Directors' Responsibilities | 11 |
| Report of the Independent Auditors | 12 |
| Consolidated Statement of Comprehensive Income | 14 |
| Consolidated Statement of Financial Position | 15 |
| Company Statement of Financial Position | 16 |
| Consolidated Statement of Changes in Equity | 17 |
| Company Statement of Changes in Equity | 18 |
| Consolidated Statement of Cash Flows | 19 |
| Company Statement of Cash Flows | 20 |
| Notes to the Accounts | 21 |
| Corporate Information | 47 |
| Notice of Meeting | 48 |



Introduction and Highlights

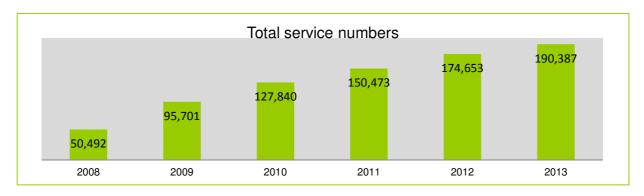
Strategy

- To become one of the leading providers of internet hosting solutions to small and medium sized businesses (SMEs) by focusing on delivering scalable market leading hosting products at competitive prices
- To continue to extend our range of products and services to provide our customers with a one-stop shop for all their internet requirements
- To maintain and expand our highly automated system to minimise overheads and maximise efficiency
- To continue to provide a high level of customer service to meet the exacting standards of our business customers, in order to promote repeat purchase, recommendation by existing customers and maintenance of high renewal rates

Highlights

| | 2013 | 2012 |
|--|------------|------------|
| Revenue | £1,557,000 | £1,451,000 |
| Gross Profit | £792,000 | £756,000 |
| Earnings before interest, taxation, depreciation, amortisation, Phase II pre-launch costs, AIM admission costs and FRS 20 share based payments | £(169,000) | £ (88,000) |
| Loss before tax | £(900,000) | £(270,000) |
| Number of customers | 67,259 | 61,036 |
| Number of Active domains | 169,486 | 154,072 |
| Number of Active hosting services | 20,901 | 20,581 |

- Revenue increased by 7.3% reflecting good organic growth
- Number of active domains increased by 10.0%
- Number of active hosting services increased by 1.6%
- £242,000 investment in infrastructure
- £278,000 investment in personnel to enable expansion into the next phase of development





Chairman's Statement

I am pleased to present the 31 March 2013 financial results for Daily Internet plc (Daily).

Performance Summary

The Group has made steady progress during the financial year under review and in-line with one of the goals set out in my Statement last year it achieved cash flow break even at the operating unit level (excluding the investment in our Phase II growth) during the second quarter of 2012.

The Daily brand continues to be well regarded in the marketplace as demonstrated by continued organic growth against a backdrop of a flat UK economy. Our continually improving renewal rates demonstrate our ability to deliver excellent customer service and value.

The Group has now developed a broad portfolio of hosting products, email and domain name registration services to provide both the small business user and consumer with all their hosting requirements. Our customer base has continued to grow and from this we have built a recurring revenue base that will provide funding to develop and maintain the current product set for the foreseeable future.

The launch and introduction of our dedicated server product in January 2013 completed Phase II of our strategic development to provide a one-stop shop for hosting products for SMEs and individuals.

Outlook

We continue to develop our existing product base and introduce new products as the market demands. Our new web design product launched after the year end has been well received and complements our existing product portfolio.

The management team at Daily will continue to work hard with enthusiasm and energy seeking out new technologies to further capture market share, increase revenue and consolidate our position; and at the same time endeavouring to target and execute accretive acquisitions to enable us to extend our reach into new markets with new brands at a much faster rate than organic growth.

Placing

The Company completed two fundraisings during the year amounting to £1,075,000 after expenses and the funds raised were utilised in completing phase II of the company's development strategy and funding the admission to AIM which was successfully completed in January 2013.

Conclusion

I take this opportunity to thank all our shareholders for their continued support and the Daily staff for their passion, dedication and commitment to the company and our customers.

Michael Edelson

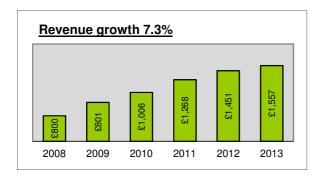
Chairman 27 September 2013



Operational and Financial Review

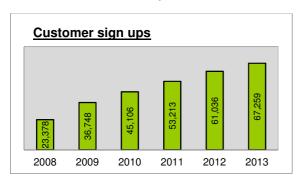
Performance

2013 has been another year of continued revenue growth. Revenue for the Group reached nearly £1.6 million for the year to 31 March 2013, an increase of 7.3% compared to the previous year.



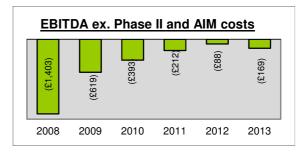
Daily Internet offers hosting services paid for on a variable subscription basis. Where the subscription is paid for on an annual basis, sales attributable to future periods are deferred. As such, revenue reported in the accounts is different from actual cash received. The Group's cash receipts for the year amounted to £1,550,000 compared to £1,503,000 for the previous year; an increase of 3%. The amount of cash received which has been deferred to future periods at 31 March 2013 is £307,000.

Marketing and staff costs represent the majority of our operating expenses. During 2013 we have continued to improve marketing efficiencies by using social media channels, improving our brand recognition and increasing our market reputation. Customer and other referrals are now a key driver for gaining new sales and customers; as such marketing spend for the year reduced by 16% to £187,000 and customer signups increased by 10% to a total of 67,000 by 31 March 2013.

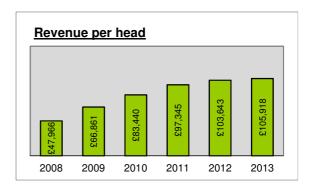


During the year the Group invested £278,000 in its Phase II project pre-launch, adding personnel within the Sales and Marketing and Customer Service departments, and in January 2013 launched a new Dedicated Server product range.

Gross profit for the year was £792,000 (2012: £756,000) representing a gross margin of 50.9% (2012: 52.1%). EBITDA* loss for the year to 31 March 2013 is reported in the financial statements at £705,000 (2012: £139.000). Included within this figure are additional costs of £278,000 (2012: £51,000) for Phase II development and £234,000 of AIM admission costs and share based payment costs of £24,000. The underlying EBITDA loss being £169,000 (2012: £88,000).



Focus on excellent customer service and continued systems improvements within the Group's established product set have driven increased revenue per operational head. In the coming year we aim to continue to drive additional new sales and maintain our renewal base without incurring additional staff costs



*EBITDA – Earnings before interest, taxation, depreciation and amortisation



Operational and Financial Review continued

Balance sheet and Treasury

The Group has continued to invest in its infrastructure during the year to 31 March 2013, having spent £242,000 during the year on the maintenance and expansion of its core products (2012: £124,000). The total investment at 31 March 2013 in the Group's tangible and intangible assets amounts to £1,053,000 (2012: £811,000), these are written down over time in accordance with the Company's depreciation policy and the net book value of these assets is reported at £330,000 (2012: £192,000).

Net cash outflow from operating activities during the year amounted to £680,000 (2012: £9,000). Of this amount £234,000 related to AIM listing costs and £278,000 related to pre-launch Phase II costs. Cash at bank at 31 March 2013 was ahead of plan at £373,000 (2012: £108,000). A facility of £580,000, which is available until 31 March 2015, has been arranged for working capital requirements, of which £405,000 has been utilised as at 31 March 2013. The Directors are confident that this amount is sufficient to allow the Group to continue its organic growth and to achieve an overall cashflow breakeven position in the current financial year. However, fundraising would be required should an acquisition target become available.

Payables falling due within one year are reported at £806,000 (2012: £709,000). This figure includes an amount of £307,000 (2012: £283,000) for deferred revenue which will be released to profit in future years.

Payables falling due after one year are reported at £792,000 (2012: £708,000). This includes an amount of £260,000 (2012: £269,000) representing the carrying value on convertible loan notes which were renewed on 9 January 2012 and the £405,000 loan facility referred to above.

Julie Joyce

Finance Director 27 September 2013



Board of Directors and Senior Managers

Board

John Michael Edelson - Non-Executive Chairman

Michael Edelson brings a wealth of experience as a Board Director to Daily Internet plc. He has been a Founder Director or Chairman of a number of companies admitted to the AIM market, including Prestbury Group plc, Knutsford Group plc, Mercury Recycling Group plc (now Ironveld plc) and ASOS PLC. He was a non-executive Chairman of Bramhall plc, subsequently renamed Magic Moments Internet plc and then Host Europe plc, which acquired Magic Moments Design Limited in September 1999, a company of which Abby Hardoon was one of the founding members. He has also been on the Board of Manchester United Football Club since 1982. Mr. Edelson's current directorships include being the non-executive chairman of Fastnet Oil and Gas plc, a company admitted to trading on AIM.

Abby Hardoon - Managing Director

Mr Hardoon, the founding shareholder of Daily Internet plc is a Business Administration graduate from George Washington University. He was a founder of NETDesign Limited and Magic Moments Internet plc. Following the admission of Magic Moments to trading on AIM in September 1999 he served as Chief Executive Officer. Under Mr Hardoon's leadership, that company acquired two other Hosting companies, WebFusion Internet Solutions Limited and One2One GmbH (now Host Europe GmbH). Mr Hardoon successfully grew the combined business organically into profitability until it was sold in April 2004 to PIPEX Communications plc for over £31 million.

Julie Joyce - Finance Director

Mrs. Joyce is a Fellow of the Chartered Association of Certified Accountants. She was employed as Finance Manager of WebFusion Internet Solutions Limited, an internet hosting company which was bought by Magic Moments Internet plc in May 2000. She became Group Financial Controller for Host Europe plc and its Group companies following its acquisition of WebFusion Internet Solutions Limited and continued in this role for the SME hosting division of PIPEX Communications plc after the sale to PIPEX in April 2004. She also has extensive auditing and private practice experience, having spent ten years in this sector prior to her move into commerce and industry.

Robert Khalastchy - Non-Executive Director

Mr Khalastchy is a graduate from the University of Sussex where he received a Bachelor's degree in Electronic Engineering. For the past 20 years he has been involved in commercial property management working with high net worth overseas clients, assisting in the management of their total UK portfolio and various planning applications, as well as the day to day management of the portfolio. In 2001 he set up RK Management Limited, a commercial property management company handling a portfolio in excess of £35 million. In 2012 he set up Sterling Property Management, a residential block property management company which manages several prestigious blocks in Central and West London.

Senior Managers

Alison Curry-Taylor - Operations Director

Mrs Curry-Taylor worked with WebFusion Internet Solutions Limited from formation and continued to work for Host Europe plc post-acquisition. During her tenure with both companies, she successfully directed the growth of the SME hosting business unit and was responsible for delivering several key projects and products.

Simon Amor - Research & Development Director

Mr Amor worked with WebFusion Internet Solutions Limited and Host Europe plc for nearly 6 years. He was pivotal in the development of the major systems deployed by Host Europe plc. In addition to his technical contribution to Host Europe, he also successfully managed the Research and Development team.



Report of the Directors

The Directors present their Annual Report and Audited Financial Statements for the year ended 31 March 2013.

Principal Activities

The principal activities of the Group during the year were the provision of web hosting, e-mail and domain name registration services.

Business Review and Future Developments

A review of the Group's operations and performance during the financial year, setting out the position at the year end, significant changes in the year and providing an indication of the outlook for the future is contained in the Chairman's Statement on page 3 and the Operational and Financial Review on pages 4 to 5.

Principal risks and uncertainty

In line with the nature, size and complexity of the business the senior management team work very closely to identify and evaluate areas of risk, and to develop and monitor action plans to deal with any potential threats. All outcomes are reported to the Board and support is given as necessary to ensure actions are carried out.

Identifiable areas of risk include:

- Dependency on key suppliers the Group is dependent on certain key suppliers for the continued operation of its business, the most significant of which are the supply of third party software and datacentre services. If any of these suppliers fail in the provision of these services this could have an adverse effect on the Group's ability to provide services to its customers. However, the Group continually assess suppliers for both price competitiveness and technical innovation and are confident that alternative providers could be found.
- Customer retention due to its subscription model the Group has a high level of recurring revenue. Any diminution in service levels could impact customer retention levels. However, the Group constantly monitors service levels and the low level of customer attrition is evidence of the Group's ability to provide the level of service required.
- Employees the Group is a service organisation and as such, is dependent on the skills, knowledge and commitment of its staff. The performance of the Group is dependent on retaining its staff. We mitigate this risk by offering competitive reward packages.

Political and charitable donations

The Company made no political or charitable donations during the year but the Group supports charities through the provision of discounted services.

Results and Dividends

The Consolidated Statement of Comprehensive Income for the year is set out on page 14. The Directors do not propose the payment of a Dividend for the year ended 31 March 2013.

Directors

The Directors of the Company who held office during the year are as follows:

| • | Michael Edelson | Chairman |
|---|-------------------|------------------------|
| • | Abby Hardoon | Managing Director |
| • | Julie Joyce | Finance Director |
| • | Robert Khalastchy | Non-Executive Director |

The interests of current Directors in shares and options are detailed in the Directors' Remuneration Report on page 9 and 10.

Significant Shareholdings

As of 26 September 2013 the Company has been notified of the following significant shareholdings:

| Significant holdings of ordinary shares of 0.5P | % |
|---|--------|
| Abby Hardoon Adulayavichit | 17.01% |
| Ferlim Nominees Limited | 10.36% |
| Cheviot Capital (Nominees) Ltd | 6.69% |
| Hargreaves Lansdown (Nominees) Limited | 6.26% |
| A Morton | 5.73% |
| Mr John Thompson | 5.21% |
| Loeb Aron & Company Ltd | 4.90% |
| Pentagon Sterling Satellite Fund Limited | 3.78% |
| Mr John Michael Edelson | 3.22% |
| W B Nominees Limited | 3.15% |



Report of the Directors continued

Corporate Governance

The directors recognise the importance of sound corporate governance. The directors comply with the main provisions of the QCA Corporate Governance Guidelines for smaller quoted companies, insofar as is possible and appropriate, given the size and nature of the company.

The directors seek to reconcile the need for good corporate governance with an appropriately costed board structure which is appropriate for the group in its current state.

The board monitors and evaluates performance of individuals via financial and non-financial targets. Performance of the group is evaluated by review of monthly results against budget, together with understanding of significant variances and updates of expectations for the year.

Employees

It is the policy of the Group that there should be no unfair discrimination in recruiting and promoting staff, including applicants who are disabled. The Directors are committed to maintaining and developing communication and consultation processes with employees, who in turn are encouraged to develop an awareness of the issues affecting the Group. The Directors place considerable emphasis on employees sharing in the success of the Group. This is achieved through the participation in share option schemes. Due to the nature and size of the business, employees are constantly encouraged to communicate with the Group's senior management to discuss business issues and potential improvements.

Supplier Payment Policy

It is the Group's policy to settle debts with its suppliers, in the absence of any dispute, in accordance with the terms and conditions agreed with each supplier. The average number of supplier days outstanding at 31 March 2013 based on the amounts invoiced by suppliers during the financial year was 51 days (2012: 45 days).

Disclosure of information to auditors

The Directors who held office at the date of approval of this Directors' report confirm that, so far as they are each aware, there is no relevant audit information of which the Company's auditors are unaware; and each Director has taken all the steps that he ought to have taken as a director to make himself aware of any relevant audit information and to establish that the Company's auditors are aware of that information.

Going Concern

The Directors have reasonable expectation that the Group has adequate resources to continue to operate for the foreseeable future. For this reason they adopt the going concern basis for preparing the financial statements.

Annual General Meeting

The Annual General Meeting will be held on 25 October 2013 at 10.00 am at The Company's registered office at Number 14 Riverview Vale Road, Heaton Mersey, Stockport, Cheshire, SK4 3GN.

The full wording of the resolutions to be tabled at the forthcoming Annual General Meeting is set out in the notice of the meeting on pages 48 to 50 and includes a special resolution to adopt new articles of association in an updated form suitable for a Company admitted to trading on AIM.

Auditors

PKF (UK) LLP have merged their business into BDO LLP and accordingly have signed their auditor's report in the name of the merged firm. A resolution to appoint BDO LLP as auditors of the company will be put to the Annual General Meeting.

By order of the board

Julie Joyce

Finance Director 27 September 2013



Directors' Remuneration Report

Introduction

Whilst the Group is not obliged to comply with the Directors' Remuneration Report Regulations 2007, the Directors have agreed to adopt the ethos of those regulations and to disclose information relating to the current Directors.

The report is not subject to audit and a resolution to approve it will be proposed at the Company's Annual General Meeting.

Remuneration Policy

The Group has a policy to attract, motivate and reward individuals of the highest calibre who are committed to growing the value of the business and to maximising returns to shareholders.

The policy is as relevant to Executive Directors as it is to employees, as we aim to reward Executive Directors and senior employees aligned to the performance of the Group.

The remuneration structure for all employees considers remuneration rates of competitors to ensure continuity and commitment.

Directors' Service Contracts

Copies of Directors' service contracts will be available for inspection at the Annual General Meeting.

Pension Arrangements

The Group does not operate a final salary pension scheme. Executive Directors who are entitled to receive pension contributions may nominate a defined contribution scheme into which the Company makes payments on their behalf.

Directors' Remuneration

A summary of the total remuneration paid to current Directors is set out below:

| | | 2013 | | | 2012 | |
|-------------------|--------|----------|-------|--------|----------|-------|
| | | Benefits | | | Benefits | |
| | Salary | in kind | Total | Salary | in kind | Total |
| | £000 | £000 | £000 | £000 | £000 | £000 |
| Michael Edelson | 36 | - | 36 | 36 | - | 36 |
| Abby Hardoon | 56 | 4 | 60 | 3 | 2 | 5 |
| Julie Joyce | 86 | 2 | 88 | 74 | 2 | 76 |
| Robert Khalastchy | 6 | - | 6 | 6 | - | 6 |

There were no pension contributions within the year.



Directors' Remuneration Report continued

Directors' Interests in Ordinary Shares of Daily Internet plc

The Directors in office at the end of the year had interests in the ordinary share capital of the company as shown below:

| | Number of Ordinary Shares | Percentage Interest |
|-------------------|---------------------------------|------------------------|
| Michael Edelson | 3,828,571 | 3.22% |
| Abby Hardoon | 20,233,627 | 17.01% |
| Julie Joyce | 150,000 | 0.13% |
| Robert Khalastchy | 253,846 | 0.21% |

Directors' Interests in Share Options

The Directors had interests in options over ordinary shares of the Company at the end of the year as shown below:

Options over ordinary shares

| | 0.14.00 | | |
|-------------------|-----------|------------|-------------|
| Employee | Total | Grant Date | Expiry Date |
| Michael Edelson | - | - | - |
| Abby Hardoon | 900,000 | 19-12-2013 | 18-12-2023 |
| Julie Joyce | 1,000,000 | 19-12-2013 | 18-12-2023 |
| Robert Khalastchy | 300,000 | 19-12-2013 | 18-12-2023 |

Directors' Warrants

The Directors held the following warrants over the ordinary shares of the Company at the end of the year as follows:

| Employee | Exercise price | No. of Warrants | Grant Date | Expiry Date |
|-----------------|----------------|-----------------|-------------------|-------------|
| | | | | |
| Michael Edelson | 5p | 100,000 | 09.01.12 | 08.01.22 |

Mr Edelson's warrants are exercisable at any time before 8 January 2022, provided that the Company may require the exercise of these warrants if its shares are traded at a price in excess of 8p per share for a period of 60 business days and an aggregate value of bargains exceeding £60,000 occurs over that period.



Directors' Responsibilities

The Directors are responsible for preparing the Report of the Director's and the Financial Statements in accordance with applicable law and regulations.

Company law requires the Directors to prepare Financial Statements for each financial year. Under that law the Directors have elected to prepare the Group and company financial statements in accordance with International Financial Reporting Standards (IFRSs) as adopted by the European Union. Under company law the Directors must not approve the Financial Statements unless they are satisfied that they give a true and fair view of the state of affairs of the Group and Company and of the profit or loss of the Group and Company for that period. The directors are also required to prepare financial statements in accordance with the rules of the London Stock Exchange for companies trading securities on AIM.

In preparing these Financial Statements, the Directors are required to:

- select suitable accounting policies and then apply them consistently;
- make judgements and accounting estimates that are reasonable and prudent;
- state whether they have been prepared in accordance with IFRSs as adopted by the European Union, subject to any material departures disclosed and explained in the financial statements:
- prepare the Financial Statements on the going concern basis unless it is inappropriate to presume that the Company will continue in business.

The Directors are responsible for keeping adequate accounting records that are sufficient to show and explain the Company's transactions and disclose with reasonable accuracy at any time the financial position of the company and enable them to ensure that the Financial Statements comply with the requirements of the Companies Act 2006. They are also responsible for safeguarding the assets of the Company and hence for taking reasonable steps for the prevention and detection of fraud and other irregularities.

Website publication

The Directors are responsible for ensuring the annual report and the Financial Statements are made available on a website. Financial statements are published on the Company's website in accordance with legislation in the United Kingdom governing the preparation and dissemination of financial statements, which may vary from legislation in other jurisdictions. The maintenance and integrity of the Company's website is the responsibility of the directors. The Directors' responsibility also extends to the ongoing integrity of the financial statements contained therein.



INDEPENDENT AUDITOR'S REPORT TO THE MEMBERS OF DAILY INTERNET PLC

We have audited the financial statements of Daily Internet PLC for the year ended 31 March 2013 which comprise the Consolidated Statement of Comprehensive Income, the Consolidated Statement of Financial Position, the Company Statement of Financial Position, the Consolidated Statement of Changes in Equity, the Company Statement of Changes in Equity, the Consolidated Statement of Cash Flows, the Company Statement of Cash Flows and the related notes. The financial reporting framework that has been applied in their preparation is applicable law and International Financial Reporting Standards (IFRSs) as adopted by the European Union and, as regards the parent company financial statements, as applied in accordance with the provisions of the Companies Act 2006.

This report is made solely to the Company's members, as a body, in accordance with Chapter 3 of Part 16 of the Companies Act 2006. Our audit work has been undertaken so that we might state to the Company's members those matters we are required to state to them in an auditor's report and for no other purpose. To the fullest extent permitted by law, we do not accept or assume responsibility to anyone other than the Company and the Company's members as a body for our audit work, for this report, or for the opinions we have formed.

Respective responsibilities of directors and auditors

As explained more fully in the Statement of Directors' Responsibilities, the Directors are responsible for the preparation of the financial statements and for being satisfied that they give a true and fair view. Our responsibility is to audit and express an opinion on the financial statements in accordance with applicable law and International Standards on Auditing (UK and Ireland). Those standards require us to comply with the Auditing Practices Board's Ethical Standards for Auditors.

Scope of the audit of the financial statements

A description of the scope of an audit of financial statements is provided on the Financial Reporting Council's website at www.frc.org.uk/auditscopeukprivate.

Opinion on financial statements

In our opinion:

- the financial statements give a true and fair view of the state of the Group's and the Parent Company's affairs as at 31 March 2013 and of the Group's loss for the year then ended;
- the Group Financial Statements have been properly prepared in accordance with IFRSs as adopted by the European Union;
- the Parent Company Financial Statements have been properly prepared in accordance with IFRSs as adopted by the European Union and as applied in accordance with the provisions of the Companies Act 2006; and
- the Financial Statements have been prepared in accordance with the requirements of the Companies Act 2006.

Opinion on other matters prescribed by the Companies Act 2006

In our opinion the information given in the Directors' Report for the financial year for which the financial statements are prepared is consistent with the financial statements.



INDEPENDENT AUDITOR'S REPORT TO THE MEMBERS OF DAILY INTERNET PLC continued

Matters on which we are required to report by exception

We have nothing to report in respect of the following matters where the Companies Act 2006 requires us to report to you if, in our opinion:

- adequate accounting records have not been kept by the parent company, or returns adequate for our audit have not been received from branches not visited by us; or
- the parent company financial statements are not in agreement with the accounting records and returns;
 or
- · certain disclosures of directors' remuneration specified by law are not made; or
- we have not received all the information and explanations we require for our audit.

Donald Bancroft (senior statutory auditor)

For and on behalf of BDO LLP, statutory auditor 3 Hardman Street Manchester M3 3AT United Kingdom

27 September 2013

BDO LLP is a limited liability partnership registered in England and Wales (with registered number OC305127)



Consolidated Statement of Comprehensive Income for the Year Ended 31 March 2013

| | Notes | 2013 Group £,000 | 2012 Group £,000 |
|--|-------|------------------------|------------------------|
| Revenue | 4 | 1,557 | 1,451 |
| Cost of sales | | (765) | (695) |
| Gross profit | | 792 | 756 |
| Administration expenses before amortisation, depreciation, Phase II costs and share based payments | | 961 | 844 |
| Depreciation and other amortisation | | 104 | 68 |
| Phase II costs | 7 | 278 | 51 |
| AIM admission costs | | 234 | - |
| Share based payments | | 24 | - |
| Administrative expenses | 5 | (1,601) | (963) |
| Loss from operations | | (809) | (207) |
| Finance costs | 6 | (91) | (63) |
| Loss before taxation | | (900) | (270) |
| Taxation | 10 | - | - |
| Total comprehensive loss attributable to the equity holders of the company | | (900) | (270) |
| Basic and fully diluted loss per share | 9 | £0.011 | £0.004 |

The Group's results are derived from continuing operations.

The accompanying notes form an integral part of this consolidated statement of comprehensive income.



Consolidated Statement of Financial Position as at 31 March 2013

| | Notes | 2013 Group £,000 | 2012 Group £,000 |
|--|-------|------------------------|------------------------|
| Assets | | | |
| Non-current assets | | | |
| Goodwill | 11 | 392 | 392 |
| Intangible assets | 11 | - | 9 |
| Property, plant and equipment | 12 | 330 | 183 |
| Current assets | | 722 | 584 |
| Trade and other receivables | 14 | 49 | 47 |
| Cash and cash equivalents | | 373 | 108 |
| | | 422 | 155 |
| Total Assets | | 1,144 | 739 |
| Equity and Liabilities Equity attributable to the equity shareholders of the parent | | | |
| Called up share capital | 18 | 595 | 313 |
| Share premium reserve | | 3,438 | 2,629 |
| Other reserve | | 173 | 242 |
| Retained losses | | (4,660) | (3,862) |
| | | (454) | (678) |
| Non-current liabilities | | | |
| Obligations under finance leases | 17 | 127 | 34 |
| Convertible loan notes | 15 | 260 | 269 |
| Other loans | 15 | 405 | 405 |
| | | 792 | 708 |
| Current liabilities | | | |
| Trade and other payables | 15 | 730 | 687 |
| Obligations under finance leases | 17 | 76 | 22 |
| | | 806 | 709 |
| Total Equity and Liabilities | | 1,144 | 739 |

The financial statements on pages 14 to 20 were approved by the Board and authorised for issue on 27 September 2013

J. Joyce

Director

Registered number 06172239



Company Statement of Financial Position as at 31 March 2013

| | Notes | 2013 Company £,000 | 2012 Company £,000 |
|--|-------|--------------------------|--------------------------|
| Assets | | , | , |
| Non-current assets | | | |
| Investments | 13 | 1,264 | 1,722 |
| Amounts due from subsidiary undertakings | 14 | 134 | 2,324 |
| | | 1,389 | 4,046 |
| Current assets | | | |
| Trade and other receivables | 14 | 12 | 23 |
| Cash and cash equivalents | | 277 | 1 |
| | | 289 | 24 |
| Total Assets | | 1,687 | 4,070 |
| Equity and Liabilities | | | |
| Equity attributable to the equity shareholders of the parent | | | |
| Called up share capital | 18 | 595 | 313 |
| Share premium reserve | | 3,438 | 2,629 |
| Other reserve | | 173 | 102 |
| Retained losses | | (4,157) | (524) |
| | | 49 | 2,520 |
| Non-current liabilities | | | |
| Amounts due from subsidiary undertakings | 15 | 860 | 860 |
| Convertible loan note | 15 | 260 | 269 |
| Other loans | 15 | 405 | 405 |
| | | 1,525 | 1,534 |
| Current liabilities | | - | |
| Trade and other payables | 15 | 113 | 16 |
| · · | | 113 | 16 |
| Total Equity and Liabilities | | 1,687 | 4,070 |

The financial statements on pages 14 to 20 were approved by the Board and authorised for issue on 27 September 2013

J. Joyce

Director

Registered number 06172239



Consolidated Statement of Changes in Equity for the Year Ended 31 March 2013

| | Attributable to equity holders of the parent | | | | |
|---|--|--|--------------------|---------------------------------------|------------------------|
| At 1 April 2011 | Share capital £000 305 | Share premium reserve £000 2,600 | Other reserve £000 | Retained losses £000 (3,592) | Total £000 (445) |
| Loss and total comprehensive income for the year | - | - | - | (270) | (270) |
| Issue of share capital | 8 | 29 | - | - | 37 |
| At 1 April 2012 | 313 | 2,629 | 242 | (3,862) | (678) |
| Loss and total comprehensive income for the period Issue of share capital | - 282 | - 866 | - - | (900) | (900) 1,148 |
| Expenses of share issue | - | (57) | - | - | (57) |
| Movement in share option reserve | - | · · · | (78) | 102 | 24 |
| Equity element of convertible loan note | - | - | 9 | - | 9 |
| At 31 March 2013 | 595 | 3,438 | 173 | (4,660) | (454) |

The following describes the nature and purpose of each reserve within equity:

| Reserve | Description and purpose |
|-----------------------|--|
| Share Premium Reserve | Amount subscribed for share capital in excess of nominal values. |
| Other Reserve | Amount reserved for share based payments to be released over the life of the instruments and the equity element of convertible loan notes. |
| Retained losses | All other net gains and losses and transactions with owners (e.g. dividends) not recognised elsewhere. |



Company Statement of Changes in Equity for the Year Ended 31 March 2013

| | Attributable to equity holders of the Company | | | | |
|--|---|-------------------------------------|--------------------------|----------------------------|----------------------|
| | Share capital £000 | Share premium reserve £000 | Other reserve £000 | Retained losses £000 | Total £000 |
| At 1 April 2011 | 305 | 2,600 | 102 | (424) | 2,583 |
| Loss and total comprehensive income for the year | - | - | - | (100) | (100) |
| Issue of share capital | 8 | 29 | - | - (== = : | 37 |
| At 1 April 2012 Loss and total comprehensive income for the period | 313 | 2,629 | 102 | (524) (3,735) | 2,520 (3,735) |
| Issue of share capital | 282 | 866 | - | - | 1,148 |
| Movement in share option reserve | - - | - | 62 | 102 | 164 |
| Expenses of share issue Equity element of convertible loan | - | (57) | - | - | (57) |
| note | - | - | 9 | - | 9 |
| At 31 March 2013 | 595 | 3,438 | 173 | (4,157) | 49 |

The following describes the nature and purpose of each reserve within equity:

| Reserve | Description and purpose |
|-----------------------|--|
| Share Premium Reserve | Amount subscribed for share capital in excess of nominal values. |
| Other Reserve | Amount reserved for share based payments to be released over the life of the instruments and the equity element of convertible loan notes. |
| Retained losses | All other net gains and losses and transactions with owners (e.g. dividends) not recognised elsewhere. |



Consolidated Statement of Cash Flows for the Year Ended 31 March 2013

| | 2013 Group £000 | 2012 Group £000 |
|---|-----------------------|-----------------------|
| Cash flows used in operating activities | | |
| Loss generated from operations | (809) | (207) |
| Adjustments for: | | |
| Depreciation and other amortisation | 104 | 68 |
| Share based payments | 24 | - |
| Operating cash flows before movement in working capital | (681) | (139) |
| (Increase) in trade and other receivables | (2) | (20) |
| Increase in trade and other payables | 3 | 150 |
| Net cash used in operating activities | (680) | (9) |
| Cash flows from investing activities | | |
| Payments to acquire property, plant & equipment | (242) | (124) |
| Net cash used in investing activities | (242) | (124) |
| | | |
| Cash flows from financing activities | | |
| Issue of ordinary share capital | 1,091 | 37 |
| Drawdown of loan facility | - | 130 |
| Interest paid | (5) | (36) |
| Loan note interest paid | (26) | (24) |
| Interest element of finance lease payments | (20) | (3) |
| Capital repayment of finance leases | (54) | (13) |
| New lease finance secured on assets | 201 | 51 |
| Net cash from financing activities | 1,187 | 142 |
| Net increase in cash and cash equivalents | 265 | 9 |
| Cash and cash equivalents at the beginning of the year | 108 | 99 |
| Cash and cash equivalents at the end of the year | 373 | 108 |



Company Statement of Cash Flows for the Year Ended 31 March 2013

| | 2013 Company £000 | 2012 Company £000 |
|---|-------------------------|-------------------------|
| Cash flows used in operating activities | (0.044) | (70) |
| Loss generated from operations Adjustments for: | (3,211) | (76) |
| Share based payments | 7 | _ |
| Impairment in amounts owed by subsidiary undertakings | 2,809 | - |
| Operating cash flows before movement in working capital | (395) | (76) |
| Decrease (Increase) in trade and other receivables | 11 | (18) |
| Increase (Decrease) in trade and other payables | 57 | (3) |
| Net cash used in operating activities | (327) | (97) |
| Cash flows from investing activities | | |
| Payments to Subsidiary Company | (462) | (49) |
| Net cash used in investing activities | (462) | (49) |
| Cash flows from financing activities | | |
| Issue of ordinary share capital | 1,091 | 37 |
| Drawdown of loan facility | - | 130 |
| Loan note interest paid | (26) | (24) |
| Net cash from financing activities | 1,065 | 143 |
| Net increase in cash and cash equivalents | 276 | (3) |
| Cash and cash equivalents at the beginning of the year | 1 | 4 |
| Cash and cash equivalents at the end of the year | 277 | 1 |



for the year ended 31 March 2013

1 Accounting policies

Basis of preparation

The principal accounting policies adopted in the preparation of the Financial Statements are set out below. The policies have been consistently applied to all the years presented, unless otherwise stated.

The financial information has been prepared in accordance with International Financial Reporting Standards ("IFRS") as adopted by the European Union and as applied in accordance with the Companies Act 2006. This is the first year adoption of IFRS for both the Group and the Company. The reconciliation of accounting policies between UK GAAP and IFRS can be seen in note 23.

The preparation of financial statements in compliance with adopted IFRS requires the use of certain critical accounting estimates. It also requires Group management to exercise judgement in applying the Group's accounting policies. The areas where significant judgements and estimates have been made in preparing the Financial Statements and their effect are disclosed in note 2.

Going concern

The Directors have prepared the Financial Statements on a going concern basis which assumes that the group and the company will continue to meet liabilities as they fall due.

The directors have reviewed forecasts prepared 12 months ending 30 September 2014 and considered the projected trading forecasts and resultant cash flows together with confirmed loan facilities and other sources of finance.

The group's forecasts and projections, taking account of reasonably possible changes in trading performance, show that the group can continue to operate within the current facilities available to it.

The Directors therefore have a reasonable expectation that the group has adequate resources to continue in operational existence for the foreseeable future and thus they continue to adopt the going concern basis of accounting in preparing the financial statements.

Changes in accounting policies

- a. New standards, interpretations and amendments, effective from 1 April 2012:
 None of the new standards, interpretations and amendments, effective for the first time from 1 April 2012, have had a material effect on the financial statements.
- b. New standards, interpretations and amendments not yet effective:

The following new standards, interpretations and amendments, which have not been applied in these financial statements, will or may have an effect on the Group's future financial statements:

IFRS 9 Financial Instruments – effective from 1 January 2015 proposes the introduction of a fair value through other comprehensive income (FVOCI) measurement category for simple debt instruments. In this measurement category, the statement of financial position will reflect the fair value carrying amount while amortised cost information is presented in profit or loss. The difference between the fair value and amortised cost information will be recognised in other comprehensive income (OCI).

None of the other new standards, interpretations and amendments, which are effective for periods beginning after 1 April 2012 and which have not been adopted early, are expected to have a material effect on the Group's future financial statements.



For the year ended 31 March 2013 continued

1 Accounting policies continued

Revenue

Revenue represents the fair value of amounts received or receivable for goods and services provided net of trade discounts and VAT. Revenue from the sale of domain name registrations is recognised when the domain name is registered or renewed. Revenue from value added services is recognised as these services are delivered. Revenue from hosting services is recognised over the life of each contract.

Basis of consolidation

The consolidated accounts include the accounts of the Company and its subsidiary undertakings made up to 31 March 2013. The acquisition method of accounting has been adopted. Under this method, the results of subsidiary undertakings acquired or disposed of in the year are included in the Consolidated Statement of Comprehensive Income from the date of acquisition or up to the date of disposal. Intra Group sales and profits are eliminated fully on consolidation. Under Section 408(4) of the Companies Act 2006 the Company is exempt from the requirement to present its own Statement of Comprehensive Income.

Goodwill

Goodwill represents the excess of the cost of a business combination over the total acquisition date fair value of the identifiable assets, liabilities and contingent liabilities acquired. Goodwill is capitalised as an intangible asset with any impairment in carrying value being charged to the consolidated statement of comprehensive income. Where the fair value of identifiable assets, liabilities and contingent liabilities exceed the fair value of consideration paid, the excess is credited in full to the consolidated statement of comprehensive income on the acquisition date.

Impairment of non-financial assets

Impairment tests on goodwill and other intangible assets with indefinite useful economic lives are undertaken annually at the financial year end. Other non-financial assets are subject to impairment tests whenever events or changes in circumstances indicate that their carrying amount may not be recoverable. Where the carrying value of an asset exceeds its recoverable amount (i.e. the higher of value in use and fair value less costs to sell), the asset is written down accordingly. Impairment charges are included in profit or loss, except to the extent they reverse gains previously recognised in other comprehensive income. An impairment loss recognised for goodwill is not reversed.

Foreign currencies

Transactions in foreign currencies are recorded using the rate of exchange ruling at the date of the transaction. Monetary assets and liabilities denominated in foreign currencies are translated using the rate of exchange ruling at the balance sheet date and the gains or losses on translation are included in the consolidated statement of comprehensive income.

Financial instruments

Financial instruments are classified and accounted for, according to the substance of the contractual arrangement, as either financial assets, financial liabilities or equity instruments. An equity instrument is any contract that evidences a residual interest in the assets of the company after deducting all of its liabilities.

Financial assets

The Group's loans and receivables comprise trade and other receivables and cash and cash equivalents in the consolidated statement of financial position. Trade receivables are minimal as the Group operates a cash on delivery model for recurring subscriptions. An impairment provision will be recognised if there is evidence that the amount is irrecoverable and will be shown in administrative expenses in the Consolidated Statement of Comprehensive Income. Cash and cash equivalents includes cash in hand, deposits held at call with banks.



for the year ended 31 March 2013 continued

1 Accounting policies continued

Financial liabilities

The Group does not hold liabilities for trading nor has it designated any financial liabilities as being at fair value through profit or loss. The Group's financial liabilities include trade and other payables and loans. The treatment of finance leases and convertible debt are shown below.

Share Capital

Financial instruments issued by the Group are classified as equity only to the extent that they do not meet the definition of a financial liability or financial asset. The Group's ordinary shares are classified as equity instruments.

Convertible debt

The proceeds received on issue of the Group's convertible debt are allocated into their liability and equity components. The amount initially attributed to the debt component equals the discounted cash flows using a market rate of interest that would be payable on a similar debt instrument that does not include an option to convert. Subsequently, the debt component is accounted for as a financial liability measured at amortised cost until extinguished on conversion or maturity of the bond. The remainder of the proceeds is allocated to the conversion option and is recognised in the "Other reserve" within shareholders' equity, net of income tax effects.

Share based payments

The fair value of employee options granted is charged to the consolidated statement of comprehensive income with a corresponding increase in equity. The fair value is measured at grant date and spread over the period during which the employees become unconditionally entitled to the options. Where equity instruments are granted to persons other than employees, the consolidated statement of comprehensive income is charged with the fair value of goods and services received. The fair value of the options granted is measured using the Black Scholes pricing model, taking into account the terms and conditions upon which the options were granted.

Leases

Assets obtained under hire purchase contracts and finance leases are capitalised as tangible assets and depreciated over the shorter of the lease term and their useful lives. Obligations under such agreements are included in payables net of the finance charge allocated to future periods. The finance element of the rental payment is charged to the consolidated statement of comprehensive income so as to produce a constant periodic rate of charge on the net obligation outstanding in each period. Rentals payable under operating leases are charged against income on a straight line basis over the lease term.

Investment in subsidiaries

Fixed asset investments in the Parent Company are shown at cost less provision for impairment.



for the year ended 31 March 2013 continued

1 Accounting policies continued

Research and Development

Research expenditure is written off to the consolidated statement of comprehensive income in the year in which the expenditure occurs. Development expenditure is treated in the same way unless the directors are satisfied as to the technical, commercial and financial viability of individual projects, there is an intention to complete and sell the product and the costs can be easily measurable. In this situation, the expenditure is capitalised and amortised expense is included in administrative expenses in the Consolidated Statement of Comprehensive Income over the years during which the company is to benefit.

Deferred Taxation

Deferred tax assets and liabilities are recognised where the carrying amount of an asset or liability in the consolidated statement of financial position differs from its tax base, except for differences arising on:

- the initial recognition of goodwill;
- the initial recognition of an asset or liability in a transaction which is not a business combination and at the time of the transaction affects neither accounting or taxable profit; and
- investments in subsidiaries and jointly controlled entities where the Group is able to control the timing of the reversal of the difference and it is probable that the difference will not reverse in the foreseeable future.

Recognition of deferred tax assets is restricted to those instances where it is probable that taxable profit will be available against which the difference can be utilised.

The amount of the asset or liability is determined using tax rates that have been enacted or substantively enacted by the reporting date and are expected to apply when the deferred tax liabilities/(assets) are settled/(recovered).

Deferred tax assets and liabilities are offset when the Group has a legally enforceable right to offset current tax assets and liabilities and the deferred tax assets and liabilities relate to taxes levied by the same tax authority on either:

- · the same taxable group company; or
- different group entities which intend either to settle current tax assets and liabilities on a net basis, or to realise the assets and settle the liabilities simultaneously, in each future period in which significant amounts of deferred tax assets or liabilities are expected to be settled or recovered.

Property plant and equipment

Items of property, plant and equipment are stated at cost less depreciation. Depreciation is provided at annual rates calculated to write off the cost less estimated residual value of each asset over its expected useful life, as follows:

Website design 33.3% straight line

Furniture and equipment 20% – 33.3% reducing balance



for the year ended 31 March 2013 continued

2 Significant accounting estimates and judgements

The preparation of this financial information requires management to make judgements, estimates and assumptions that affect the amounts reported for assets and liabilities at the period end date and the amounts reported for revenues and expenses during each period. However the nature of estimation means that actual outcomes could differ from those estimates.

In applying the Group's accounting policies, management has made the following judgements and estimates which have the most significant effect on the amounts recognised in the financial information.

Deferred tax assets

Management judgement is required to determine the amount of deferred tax assets that can be recognised, based on the likely timing and level of future taxable profits. No deferred tax asset has been recognised in the period covered by the financial information.

Share-based payments

The Group measures the cost of equity-settled transactions by reference to the fair value of the equity instruments at the date at which they are granted. Judgement is required in determining the most appropriate valuation model and the most appropriate inputs into the model including the level of volatility, the number of options which are expected to vest and the expected life of the option. Further information is given in Note 8.

Research and Development Expenditure

The Board uses its judgement in the assessment of the extent, if any, to which expenditure is identified as development expenditure rather than research expenditure.

Impairment of goodwill

The Group tests goodwill for impairment on an annual basis in line with the accounting policy noted above. This involves judgement regarding the future development of the business and the estimation of the level of future profitability and cash flows to support the carrying value of goodwill.

Impairment of other assets

The Group reviews the carrying value of all other assets for indications of impairment at each period end. If indicators of impairment exist, the carrying value of the asset is subject to further testing to determine whether its carrying value exceeds its recoverable amount.



for the year ended 31 March 2013 continued

3 Financial instruments – risk management

The Group's financial instruments comprise cash and liquid resources, convertible bonds and various items such as trade receivables and trade payables that arise directly from its operations.

There have been no substantive changes in the Group's objectives, policies and processes for managing those risks or the methods used to measure them from previous periods.

The Group's objective is to ensure adequate funding for continued growth and expansion.

All of the Group's financial instruments are carried at amortised cost. There is no material difference between the carrying and fair value of its financial instruments, in the current or prior year, due to the instruments bearing interest at floating rates or being of short term nature.

A summary of financial instruments held by category is shown below:

| | | Group | Company | | |
|---|---------------|---------------|-----------------------|---------------|--|
| | Loans and red | eivables | Loans and receivables | | |
| Financial assets | 2013 £'000 | 2012 £'000 | 2013 £'000 | 2012 £'000 | |
| Cash and cash equivalents Trade and other | 373 | 108 | 277 | 1 | |
| receivables | 2 | - | 4 | 2 | |
| Total financial assets | 375 | 108 | 281 | 3 | |

| | Group | | | Company | |
|--|---|---------------|---------------|-----------------------------|--|
| _ | Financial liabilities at amortised cost | | at amor | l liabilities tised cost | |
| Financial liabilities | 2013 £'000 | 2012 £'000 | 2013 £'000 | 2012 £'000 | |
| Trade and other payables Loans and other | 313 | 343 | 20 | 10 | |
| borrowings | 665 | 674 | 665 | 674 | |
| Total financial liabilities | 978 | 1,017 | 685 | 684 | |

The Group and Company activities expose it to a number of risks such as interest rate risk, liquidity risk and credit risk.

The Group's overall risk management programme seeks to minimise the potential adverse effects on the Group's financial performance. The Board, on a regular basis, reviews key risks and, where appropriate, actions are taken to mitigate the key risks identified.



for the year ended 31 March 2013 continued

3 Financial instruments – risk management continued

Liquidity risk

Liquidity risk arises from the Group's management of working capital and the finance charges and principal repayments on its debt instruments. It is the risk that the Group will encounter difficulty in meeting its financial obligations as they fall due.

The Group's policy is to prepare periodic working capital forecasts, allowing an assessment of the cash requirements of the Group and Company, to manage liquidity risk. Cash resources are managed in accordance with planned expenditure forecasts and the directors have regard to the maintenance of sufficient cash resources to fund the Group and Company's immediate operating requirements and capital expenditure.

The following table sets out the contractual maturities (representing undiscounted contractual cash-flows) of financial liabilities:

| Group At 31st March 2013 | up to 3 months £,000 | Between 3 and 12 months £,000 | Between 1 and 2 years £,000 | Between 2 and 5 years £,000 | Over 5 years £,000 |
|-----------------------------|----------------------------|--|--------------------------------------|--------------------------------------|--------------------------|
| Trade and other payables | 313 | - | - | - | - |
| Loans and borrowings | - | - | 665 | - | - |
| | 313 | - | 665 | - | - |

| Group At 31st March 2012 | up to 3 months £,000 | Between 3 and 12 months £,000 | Between 1 and 2 years £,000 | Between 2 and 5 years £,000 | Over 5 years £,000 |
|-----------------------------|----------------------------|--|--------------------------------------|--------------------------------------|--------------------------|
| Trade and other payables | 343 | - | - | - | - |
| Loans and borrowings | - | - | - | 674 | - |
| | 343 | - | - | 674 | - |

| Company At 31st March 2013 | up to 3 months £,000 | Between 3 and 12 months £,000 | Between 1 and 2 years £,000 | Between 2 and 5 years £,000 | Over 5 years £,000 |
|-------------------------------|----------------------------|--|--------------------------------------|--------------------------------------|--------------------------|
| Trade and other payables | 20 | - | - | - | - |
| Loans and borrowings | - | - | 665 | - | - |
| | 20 | - | 665 | - | - |

| Company At 31st March 2012 | up to 3 months £,000 | Between 3 and 12 months £,000 | Between 1 and 2 years £,000 | Between 2 and 5 years £,000 | Over 5 years £,000 |
|-------------------------------|----------------------------|--|--------------------------------------|--------------------------------------|--------------------------|
| Trade and other payables | 10 | - | - | - | - |
| Loans and borrowings | - | - | - | 674 | - |
| | 10 | - | - | 674 | - |



Notes to the Consolidated Financial Statements for the year ended 31 March 2013 continued

3 Financial instruments – risk management continued

Interest rate risk

The Group seeks to minimise exposure to interest rate risk by borrowing at fixed interest rates.

Credit risk

The Group's exposure to credit risk is limited as the majority of services provided are under terms whereby payment is due on delivery or in advance of services provided. For cash and cash equivalents, the Group only uses recognised banks with high credit ratings.

Capital Disclosures

The Group monitors "adjusted capital" which comprises all components of equity (i.e. share capital, share premium, non-controlling interest, retained earnings, and revaluation reserve).

The Group's objective when maintaining capital are:

- to safeguard the entity's ability to continue as a going concern, so that it can provide returns for shareholders in future periods and benefits for other stakeholders, and
- to provide an adequate return to shareholders by pricing products and services commensurately with the level of risk.

The Group sets the amount of capital it requires in proportion to risk. The Group manages its capital structure and makes adjustments to it in the light of changes in economic conditions and the risk characteristics of the underlying assets.

4 Revenue and segmentation

Revenue, all of which arises from the Group's principal activity, is generated using a common infrastructure and support function, therefore in the opinion of the Directors its activities constitute one operating segment which can be analysed into its main revenue service streams as follows:

| | 2013 £'000 | 2013 % | 2012 £'000 | 2012 % |
|--------------------|---------------|-----------|---------------|-----------|
| Revenue by Service | | | | |
| Domain Names | 786 | 50.5% | 720 | 49.6% |
| Hosting | 688 | 44.2% | 659 | 45.4% |
| Other | 83 | 5.3% | 72 | 5.0% |
| | 1,557 | 100% | 1,451 | 100% |

The Group's operating loss, assets and liabilities cannot be accurately allocated to the services shown above as these services are operated by a fully integrated and inseparable infrastructure.



Notes to the Consolidated Financial Statements for the year ended 31 March 2013 continued

4 Revenue and segmentation – continued

The Group operates out of the UK and sells services to the following geographical locations.

| | 2013 £'000 | 2013 % | 2012 £'000 | 2012 % |
|---------------|---------------|-----------|---------------|-----------|
| UK | 1,495 | 96.0% | 1,378 | 95.0% |
| Europe | 28 | 1.8% | 27 | 1.9% |
| Rest of World | 34 | 2.2% | 46 | 3.2% |
| | 1,557 | 100% | 1,451 | 100% |

The chief operating decision maker for the Group is the Board of Directors.

5 Expenses

| | | 2013 | 2012 |
|---------------------|------------------------|-------|-------|
| | | £,000 | £,000 |
| Auditor's remune | eration: | | |
| Group: | Audit | 15 | 15 |
| | Taxation - compliance | 2 | 2 |
| | Corporate finance | 38 | - |
| | Other advisory | 3 | - |
| Company: | Audit | 3 | 4 |
| Depreciation of t | angible fixed assets: | | |
| Owned | | 44 | 40 |
| Held under f | inance leases | 51 | 9 |
| Amortisation of I | ntangible assets | 9 | 19 |
| Share based pay | ments | 24 | - |
| Staff costs include | ding Phase II costs | 794 | 463 |
| Rentals payable | under operating leases | 28 | 28 |
| Marketing costs | | 187 | 224 |
| AIM admission c | osts | 234 | - |
| Other administra | tive costs | 169 | 178 |
| Total administrat | tive expenses | 1,601 | 982 |

6 Finance expense

| | 2013 | 2012 |
|------------------------------------|-------|-------|
| | £,000 | £,000 |
| Interest payable on finance leases | 20 | 3 |
| Interest payable on loan notes | 26 | 24 |
| Other Interest payable | 45 | 36 |
| | 91 | 63 |



for the year ended 31 March 2013 continued

7 Staff numbers and costs

The average number of full time persons employed by the Group, including executive Directors during the year was:

| | 2013 | 2012 |
|------------------------------|------|------|
| Research and Development | 6 | 4 |
| Technical Support | 6 | 5 |
| Sales and Marketing | 3 | 2 |
| Executive and Administration | 4 | 3 |
| | 19 | 14 |

The aggregate payroll costs including executive Directors were as follows:

| | 2013 | 2012 |
|-----------------------------|-------|-------|
| | £,000 | £,000 |
| Wages and salaries | 692 | 415 |
| Social security costs | 70 | 42 |
| Benefits in kind | 8 | 6 |
| Share based payment expense | 24 | - |
| | 794 | 463 |

Included within payroll costs of £794,000 are Phase II costs which represent investment and retention of key members of staff to enable the Group to develop, support and market products that complete a full portfolio of hosting products.

Key Management Personnel

Key management personnel are those persons having authority and responsibility for planning, directing and controlling the activities of the Group, including the Directors of the Company listed on page-6.

| | 2013 £,000 | 2012 £,000 |
|-----------------------------|---------------|---------------|
| Fees and salaries | 184 | 119 |
| Benefits in kind | 6 | 4 |
| Share based payment expense | 15 | - |
| | 205 | 123 |

The emoluments of the highest paid director Mrs Julie Joyce were £88,000 (2012 £76,000).

Mr Michael Edelson exercised options over 714,286 ordinary share at a price of £0.007 per share during the period upon admission to AIM in January 2013. Here was no gain on exercise of the options.

The Group does not operate a defined benefits pension scheme and executive Directors who are entitled to receive pension contributions may nominate a defined contribution scheme into which the Company makes pension contributions. No pensions contributions been made in 2013 or 2012.

The fees relating to non-executive Directors are in some cases payable to third parties in connection with the provision of their services.



for the year ended 31 March 2013 continued

8 Share based payments and warrants

The Company has granted a number of EMI options. The Directors have the discretion to grant options to subscribe for ordinary shares up to a maximum of 10 per cent of the Company's issued share capital. Options can be granted to any employee of the Group. There is no performance criteria associated with the options. The weighted average exercise price is 2p per share. During the year staff options granted in 2008 were cancelled and new options granted in replacement. There are 2,300,000 options granted to certain of the directors and company secretary.

Rights to options over ordinary shares of the Company are summarised as follows:

| | | | | | No. of Ordi | nary Shares | |
|------------|-------------------------------|-------------------|---------------------|-----------|---------------|---------------|---------------------|
| Grant date | Exercise period | Exercise price | At 31 March 2012 | Granted | Exercised | Waived | At 31 March 2013 |
| | 25 May 2010 to | | | | | | |
| 25-May-07 | 24 May 2017 | 2.5p | 38,462 | - | - | (38,462) | - |
| 25 May 07 | 25 May 2010 to | En | 20.462 | | | (20.462) | |
| 25-May-07 | 24 May 2017 25 May 2010 to | 5р | 38,462 | - | - | (38,462) | - |
| 25-May-07 | 24 May 2017 | 10p | 76,924 | _ | _ | (76,924) | _ |
| 20 May 07 | 25 May 2010 to | тор | 70,524 | | | (70,324) | |
| 25-May-07 | 24 May 2017 | 15p | 423,077 | - | - | (423,077) | - |
| , - | 25 May 2010 to | - 1- | -,- | | | (-,- , | |
| 25-May-07 | 24 May 2017 | 20p | 192,307 | - | - | (192,307) | - |
| • | 24 Aug 2010 to | | | | | | |
| 24-Aug-07 | 23 Aug 2017 | 5p | 25,000 | - | - | (25,000) | - |
| | 24 Aug 2010 to | | | | | | |
| 24-Aug-07 | 23 Aug 2017 | 10p | 25,000 | - | - | (25,000) | - |
| 0.4.4.07 | 24 Aug 2010 to | | | | | (000,000) | |
| 24-Aug-07 | 23 Aug 2017 | 15p | 200,000 | - | - | (200,000) | - |
| 24 Aug 07 | 24 Aug 2010 to | 205 | 100,000 | | | (100,000) | |
| 24-Aug-07 | 23 Aug 2017 24 Aug 2010 to | 20p | 100,000 | - | - | (100,000) | - |
| 24-Aug-07 | 23 Aug 2014 | 5p | 15,000 | _ | _ | (15,000) | _ |
| Z+ Mag or | 24 Aug 2010 to | ΟÞ | 10,000 | | | (10,000) | |
| 24-Aug-07 | 23 Aug 2014 | 10p | 5,000 | _ | _ | (5,000) | _ |
| - 3 | 24 Aug 2010 to | - 1- | -, | | | (=,==, | |
| 24-Aug-07 | 23 Aug 2014 | 15p | 350,000 | - | - | (350,000) | - |
| · · | 24 Aug 2010 to | | | | | , | |
| 24-Aug-07 | 23 Aug 2014 | 20p | 200,000 | - | - | (200,000) | - |
| | 31 July 2007 to | | | | | | |
| 24-Aug-07 | 30 July 2017 | 0.7p | 2,321,428 | - | (2,232,142) | - | 89,286 |
| | 19 Dec 2012 to | _ | | | | | |
| 19-Dec-12 | 18 Dec 2022 | 2p | - | 4,250,000 | - (2.22.4.6=) | - (1,000,000) | 4,250,000 |
| | | | 4,010,660 | 4,250,000 | (2,232,142) | (1,689,232) | 4,339,286 |



for the year ended 31 March 2013 continued

8 Share based payments and warrants continued

The options have been valued, using the Black Scholes method, using the following assumptions:

| Number of instruments granted | 89,286 | 4,250,000 |
|------------------------------------|-----------|-----------|
| Grant date | 23-Mar-09 | 19-Dec-12 |
| Expiry date | 30-Jul-17 | 18-Dec-12 |
| Contract term (years) | 8.2 | 10 |
| Exercise price | 0.7p | 2p |
| Share price at granting | 5p | 2.5p |
| Annual risk free rate (%) | 5% | 0.5% |
| Annual expected dividend yield (%) | 0% | 0% |
| Volatility (%) | 50% | 40% |
| Fair value per grant instrument | 0.46p | 1.36p |

The inputs to the share valuation model utilised at the grant of option is shown in the tables above. Management has determined volatility using their knowledge of the business.

Share Warrants

At 31 March 2013 there were 11,869,500 outstanding warrants to subscribe for the ordinary share capital of the Company as follows:

| NO | warrante | and FVD | rcied | nrice |
|---------|----------|---------|-------|-------|
| 110. 01 | Warrants | | 10130 | Pile |

| Grant date | Expiry Date | 5p | 10p | Total |
|-------------|--------------------|-----------|-----------|-----------|
| 11.03.08 * | 10.03.15 | - | 3,469,500 | 3,469,500 |
| 09.01.12 ** | 08.01.22 | 5,600,000 | - | 5,600,000 |

The shares will have the same dividend and voting rights as the existing ordinary shares in issue. The fair value of arranger warrants* has been calculated at 2.8p based on the following assumptions - share price at granting 6p, annual risk free rate 5%, volatility 50%.

The fair value of the convertible loan warrants ** has been calculated at 0.009p based on the following assumptions – share price at granting 1.25p, annual risk free rate 0.5%, volatility 20%. No provision has been made for the convertible loan note warrants in shared based payments.

9 Loss per share

| | 2013 | 2012 |
|--|------------|------------|
| Loss for the financial year attributable to shareholders | £900,000 | £270,000 |
| Weighted number of equity shares in issue | 84,800,825 | 61,403,002 |
| Basic/diluted loss per share | £0.011 | £0.004 |

Since the conversion of potential ordinary shares to ordinary shares would decrease the net loss per share, they are not dilutive. Accordingly diluted loss per share is the same as basic loss per share.



Notes to the Consolidated Financial Statements for the year ended 31 March 2013 continued

| axation | 2013 | |
|--|-------|---|
| | £,000 | £ |
| | £,000 | |
| Current tax charge | - | |
| Deferred tax | | |
| Timing differences | - | |
| Total tax charge | _ | |
| | | |
| Factors affecting the tax charge for the year | | |
| | (900) | |
| Factors affecting the tax charge for the year Loss on ordinary activities before taxation | (900) | |
| Factors affecting the tax charge for the year | (900) | |
| Factors affecting the tax charge for the year Loss on ordinary activities before taxation Loss on ordinary activities before taxation multiplied by the Standard | | |

There is no tax charge for any periods reported due to losses arising. The Directors have not provided for the potential deferred tax asset due to the uncertainty of future taxable profits. The tax losses available were approximately £3,760,000 at 31 March 2013 (2012: £3,334,000). The deferred tax asset on these tax losses at 24% (2012: 26%) of £902,000 (2012: £867,000) has not been recognised due to the uncertainty of the recovery.



Notes to the Consolidated Financial Statements for the year ended 31 March 2013 continued

11 Intangible assets

| Group | Website Cost £,000 | Development Cost £,000 | Positive Goodwill £,000 | Total £,000 |
|--|--------------------------|------------------------------|-------------------------------|----------------|
| Cost At 1 April 2011 Additions | 166 | 232 | 392 - | 790 - |
| Disposals At 31 March 2012 | 166 | 232 | 392 | 790 |
| At 1 April 2012 Additions Disposals | 166 - - | 232 - - | 392 - - | 790 - - |
| At 31 March 2013 | 166 | 232 | 392 | 790 |
| Accumulated amortisation a | nd impairment | | | |
| At 1 April 2011 On disposals Charge for the year | 166 - - | 204 - 19 | - - - | 370 - 19 |
| At 31 March 2012 | 166 | 223 | - | 389 |
| At 1 April 2012 On disposals Charge for the year | 166 - - | 223 - 9 | - - - | 389 9 |
| At 31 March 2013 | 166 | 232 | <u> </u> | 398 |
| Net book value | | | | |
| At 1 April 2011 | - | 28 | 392 | 420 |
| At 31 March 2012 | - | 9 | 392 | 401 |
| At 31 March 2013 | - | - | 392 | 392 |

The Company held no Intangible assets at 31 March 2013 or 31 March 2012.



Notes to the Consolidated Financial Statements for the year ended 31 March 2013 continued

11 Intangible assets - continued

All amortisation and impairment charges are included in the depreciation, amortisation and impairment of non-financial assets classification, which is disclosed as administrative expenses in the statement of comprehensive income.

During the year, goodwill was reviewed for impairment in accordance with IAS 36 "Impairment of Assets". No impairment charges arose as a result of this review.

The recoverable amount is determined based on discounted cash flow basis and relates to one CGU. The calculation uses pre-tax cash flow projections based on financial budgets approved by the Board covering a two-year period. Cash flows beyond the two-year period are extrapolated using the estimated growth rates stated below. The growth rates and margins used to estimate future performance are based on past performance and the experience of growth rates.

The assumptions used for the impairment reviews are as follows

| | Assumptions |
|---|-------------|
| Discount rate | 15% |
| Growth rate year 2 to year 5 | 7% |
| Terminal growth rate | 5% |
| Forecast period for which cashflows are estimated | 2 years |

The Group had no contractual liability for development costs at 31st March 2013.



12 Property Plant and Equipment

| 2 Property Plant and Equipment | | |
|--------------------------------|-----------|-------|
| | Furniture | |
| | and | |
| Group | equipment | Tota |
| | £,000 | £,000 |
| Cost | | |
| At 1 April 2011 | 291 | 29 |
| Additions | 124 | 124 |
| Disposals | (2) | (2 |
| At 31 March 2012 | 413 | 413 |
| At 1 April 2012 | 413 | 413 |
| Additions | 242 | 24 |
| Disposals | | |
| At 31 March 2013 | 655 | 65 |
| Accumulated depreciation | | |
| At 1 April 2011 | 183 | 18 |
| On disposals | (2) | (2 |
| Charge for the year | 49 | 4 |
| At 31 March 2012 | 230 | 23 |
| At 1 April 2012 | 230 | 23 |
| On disposals | - | |
| Charge for the year | 95 | 9 |
| At 31 March 2013 | 325 | 32 |
| Net book value | | |
| At 1 April 2011 | 108 | 108 |
| At 31 March 2012 | 183 | 18 |
| At 31 March 2013 | 330 | 33 |
| | 000 | - 00 |

Included in the net book value of £330,000 (2012:£183,000) for furniture and equipment are assets held under finance leases with a NBV of £208,000 (2012:£66,000).

The depreciation for the year on these assets was £51,000 (2012:£9,000).

The Company held no property, plant or equipment at 31 March 2013 or 31 March 2012.



13 Investments

| | Company 2013 | Company 2012 |
|----------------------------|-----------------|-----------------|
| | 2,000 | £,000 |
| Investment in Subsidiaries | | |
| At 1 April 2012 | 1,722 | 1722 |
| Additions | - | - |
| Impairment | (458) | - |
| Cost 31 March 2013 | 1,264 | 1,722 |

The Company's subsidiary undertakings all of which are wholly owned and included in the consolidated accounts are:

| Undertakings | Registration | Principal activity |
|---------------------------------|--------------|--|
| Daily Internet Services Limited | England | Web hosting and domain name registration |
| Lambolle Partners plc | England | Investment Company |

The recoverable amounts have been determined from discounted cash flow calculations based on cash flow projections from approved budgets covering a two year period to 31 March 2015. The major assumptions can be seen in note 11. This consequently resulted in an impairment of £458,000 in the year.

Lambolle Partners PLC is a dormant Company and therefore exempt from audit.

| | Group 2013 £,000 | Company 2013 £,000 | Group 2012 £,000 | Company 2012 £,000 |
|---|------------------------|--------------------------|------------------------|--------------------------|
| Amounts due within one year:- | | | | |
| Trade debtors | 2 | - | - | - |
| Other receivables | - | 4 | - | 1 |
| Prepayments and accrued income | 47 | 8 | 47 | 22 |
| | 49 | 12 | 47 | 23 |
| Amounts due after more than one year:- | | | | |
| Amounts owed by subsidiary undertakings | - | 134 | - | 2,324 |
| | - | 134 | - | 2,324 |
| Total Receivables | 49 | 146 | 47 | 2,347 |



15 Trade and other payables

| | Group 2013 | Company 2013 | Group 2012 | Company 2012 |
|---------------------------------------|---------------|-----------------|---------------|-----------------|
| Amounts falling due within one year | £,000 | £,000 | £,000 | £,000 |
| Trade payables | 177 | 19 | 203 | 9 |
| Corporation tax | - | - | - | - |
| Other taxes and social security costs | 63 | 1 | 31 | 1 |
| Other payables | 73 | - | 109 | - |
| Accruals and deferred income | 417 | 93 | 344 | 6 |
| | 730 | 113 | 687 | 16 |

| Amounts falling due after one year | Group 2013 £,000 | Company 2013 £,000 | Group 2012 £,000 | Company 2012 £,000 |
|---|------------------------|--------------------------|------------------------|--------------------------|
| Other loans | 405 | 405 | 405 | 405 |
| Amounts due to subsidiary undertakings | - | 860 | - | 860 |
| Convertible loan note (see note 16) | 260 | 260 | 269 | 269 |
| The maturity of other debt is as follows: | 665 | 1,525 | 674 | 1,534 |
| Within one to three years Over five years | 665 - | 665 860 | 674 - | 674 860 |
| | 665 | 1,525 | 674 | 1,534 |



16 Loans and borrowings

The book value and fair value of loans and borrowings are as follows:

| | Group 2013 | Company 2013 | Group 2012 | Company 2012 |
|--------------------------------------|---------------|-----------------|---------------|-----------------|
| Non-Current | £'000 | £'000 | £'000 | 5,000 |
| Convertible Loan | 260 | 260 | 269 | 269 |
| Other loan | 405 | 405 | 405 | 405 |
| Finance lease creditor (see note 17) | 127 | - | 34 | - |
| | 792 | 665 | 708 | 674 |
| | 2013 | 2013 | 2012 | 2012 |
| Current | £'000 | £'000 | £'000 | £'000 |
| Finance lease creditor (see note 17) | 76 | - | 22 | - |
| | 76 | 0 | 22 | - |

Loan facility

A loan facility of £580,000 has been arranged by the Group between Abby Hardoon, a director and major shareholder, John Thompson and Hawkstone Capital Limited. Interest is payable at a minimum rate of 10% and is repayable or convertible at a conversion price of 3p per share on 31st March 2015. The amount drawn down at 31 March 2013 is £405,000 (2012:£405,000).

Convertible Loan note

Fifty six £5,000 convertible loan notes were issued on 4 January 2012 which expire in 2015. The 2015 Loan Notes offer a rate of interest of 9 per cent and are convertible at a conversion price of 3p per share. The Company is able to redeem a minimum of £1,000 nominal value of each New Loan Note as cash flow allows by repaying the redeemed nominal value plus six months pro rata interest, subject to the relevant holders being entitled to convert such loan notes into ordinary shares in the capital of the Company at their election at 3p per share.

A warrant was also issued entitling the holder to subscribe for 100,000 ordinary shares at a price of 5p per share, exercisable at any time before 8 January 2022, provided that the Company may require the exercise of these warrants if its shares are traded at a price in excess of 8p per share for a period of 60 business days and an aggregate value of bargains exceeding £60,000 occurs over that period. The value of the convertible loan notes recognised in the balance sheet is calculated as follows:

| | 2013 £,000 | 2012 £,000 |
|--------------------------------------|---------------|---------------|
| Face value | 280 | 280 |
| Costs of issue | (11) | (11) |
| Net proceeds | 269 | 269 |
| Equity component | (13) | - |
| Unwinding of liability | 4 | - |
| Liability component at 31 March 2013 | 260 | 269 |



17 Leases

Group finance leases

Future lease payments are due as follows:

| | Minimum lease payments 2012 £,000 | Interest 2012 £,000 | Present value 2012 £,000 |
|--|---|---------------------------|-----------------------------------|
| Not later than one year | 31 | 9 | 22 |
| Later than one year and not later than 5 years | 40 | 6 | 34 |
| Later than 5 years | - | - | |
| | 71 | 15 | 56 |

| | Minimum lease payments 2013 £,000 | Interest 2013 £,000 | Present value 2013 £,000 |
|--|---|---------------------------|-----------------------------------|
| Not later than one year | 109 | 33 | 76 |
| Later than one year and not later than 5 years | 146 | 19 | 127 |
| Later than 5 years | - | - | |
| | 255 | 52 | 203 |

The Company has no finance leases.

Group operating leases

The total future value of minimum lease payments is due as follows:

| | Leasehold Property 2013 £,000 | Other 2013 £,000 | Leasehold Property 2012 £,000 | Other 2012 £,000 |
|---------------------------|--|------------------------|--|------------------------|
| Within two and five years | 70 | - | 98 | - |
| | 70 | - | 98 | - |

The Company has no operating leases.



18 Share capital

| | Group 2013 | Company 2013 | Group 2012 | Company 2012 |
|---|---------------|-----------------|---------------|-----------------|
| | £,000 | £,000 | £,000 | £,000 |
| Authorised 150,000,000 Ordinary shares of | | | | |
| 0.5p each | 750 | 750 | 750 | 750 |
| | 750 | 750 | 750 | 750 |
| Allotted, called up and fully paid At start of year 62,623,550 Ordinary shares of 0.5p each | 313 | 313 | 305 | 305 |
| Issued during the year 56,361,342 Ordinary shares of 0.5p | 282 | 282 | 8 | 8 |
| At end of year 118,984,892 Ordinary shares of 0.5p | 595 | 595 | 313 | 313 |

During the year the Company issued 56,361,342 ordinary shares of 0.5p each. The total amount raised of £1,091,000 after costs was used to fund the Company's admission on to AIM, to fund the launch of the Group's Dedicated Server product range and to provide further working capital.

Under the terms of the EMI and unapproved share options a further 4,250,000 ordinary shares could be issued with a nominal value of £21,250.

19 Contingent liabilities

There are no contingent liabilities at the year end.



20 Related party transactions

Details of directors' remuneration are given in the Directors' Remuneration Report. Other related party transactions are as follows:-

| | | Transaction value | | Balance Due to Related Party | |
|--|--|-------------------|-------|---------------------------------|-------|
| | _ , | 2012 | 2013 | 2012 | 2013 |
| Related party relationship | Type of Transaction | £,000 | £,000 | £,000 | £,000 |
| Directors | Use of personal credit cards to pay online suppliers and rent of office building | 611 | 773 | 109 | 74 |
| Directors | Loan facility (included in liabilities) | - | - | 45 | 45 |
| Senior management | Use of personal credit cards to pay online suppliers | 4 | | - | - |
| Companies in which directors or their immediate family have a significant / controlling interest | Provision of management service | 45 | 36 | 7 | 7 |

The loan provided by the Director incurs interest at 10% pa and is repayable no earlier than March 2015.

A Director has provided a personal guarantee for bank facilities of up to £80,000 dated 17 November 2008.

21 Loss for the financial year

As permitted by section 408 Companies Act 2006, the holding Company's profit and loss has not been included in the financial statements. The loss for the financial year is made up as follows:-

| | 2013 | 2012 |
|-------------------------------------|-------|-------|
| | 2,000 | £,000 |
| Holding company's loss for the year | 3,735 | 100 |



22 Changes in accounting policies – adoption of IFRS

On January 14th 2013 the Company's shares were admitted for trading on the AIM exchange of the London Stock Exchange. Under the AIM Rules companies are require to report financial information using International Financial Reporting Standards ("IFRS"). These financial statements have been prepared using IFRS and are the first prepared by the Group on this basis. As required under the rules the comparatives have been restated under IFRS and a reconciliation from UK GAAP to IFRS is provided below for the Group.

The Group has taken the optional exemption under IFRS1 First Time Adoption of IFRS and has not reclassified business combinations that took place before 1 April 2011 the date of transition. Therefore the purchase price in excess of assets and liabilities acquired previously as goodwill has not been reclassified into goodwill and other intangible assets.

Reconciliation of consolidated loss reported under UK GAAP for the year ended 31 March 2012 to reported under IFRS.

31st March 2012

| | UK GAAP £,000 | Amortisation £,000 | Total £,000 |
|--------------------------|------------------|-----------------------|----------------|
| Turnover | 1,451 | - | 1,451 |
| Cost of sales | (695) | - | (695) |
| Gross profit | 756 | - | 756 |
| Admin expenses | (1,133) | 170 | (963) |
| Operating profit | (377) | 170 | (207) |
| Net interest | (63) | - | (63) |
| (loss)/profit before tax | (440) | 170 | (270) |
| Tax on loss | - | - | - |
| Profit after tax | (440) | 170 | (270) |



23 Changes in accounting policies – adoption of IFRS continued

Reconciliation of Consolidated Statement of Financial Performance reported under UK GAAP to IFRS.

31st March 2012

| | UK GAAP | Amortisation | Total |
|---|--------------------------|-----------------------|--|
| Acceta | £,000 | £,000 | £,000 |
| Assets Non-current assets | | | |
| Goodwill | 189 | 203 | 392 |
| Intangible assets | 9 | 203 | 9 |
| | 183 | - | 183 |
| Property, plant and equipment | 381 | | |
| Current assets | 361 | 203 | 584 |
| Trade and other receivables | 47 | | 47 |
| | | - | |
| Cash and cash equivalents | 108 155 | - | 108 155 |
| | 100 | <u> </u> | 100 |
| Total Assets | 536 | 203 | 739 |
| Equity attributable to the equity shareholders of the parents Called up share capital | 313 | - | 313 |
| Share premium reserve | 2,629 | - | 2,629 |
| Other reserve | 242 | _ | 2,023 |
| Retained losses | (4,065) | 203 | (3,862) |
| | (881) | 203 | , , , , |
| | | | (678) |
| Non-current liabilities | | | (678) |
| | 34 | - | , |
| Non-current liabilities Obligations under finance leases Convertible loan noted | 34 269 | - | 34 |
| Obligations under finance leases | _ | - - - | 34 269 |
| Obligations under finance leases Convertible loan noted | 269 | - - - - | 34 269 405 |
| Obligations under finance leases Convertible loan noted | 269 405 | - - - - | 34 269 405 |
| Obligations under finance leases Convertible loan noted Other loans Current liabilities | 269 405 | - - - - | 34 269 405 708 |
| Obligations under finance leases Convertible loan noted Other loans Current liabilities Trade and other payables | 269 405 708 | - - - | 34 269 405 708 |
| Obligations under finance leases Convertible loan noted Other loans Current liabilities | 269 405 708 687 | - - - - - | (678) 34 269 405 708 687 22 709 |



23 Changes in accounting policies – adoption of IFRS continued

31st March 2011

| | UK GAAP £,000 | Amortisation £,000 | Total £,000 |
|--|------------------|-----------------------|----------------|
| Assets | | | |
| Non-current assets | | | |
| Goodwill | 359 | 33 | 392 |
| Intangible assets | 28 | - | 28 |
| Property, plant and equipment | 108 | - | 108 |
| | 495 | 33 | 528 |
| Current assets | | | |
| Trade and other receivables | 27 | - | 27 |
| Cash and cash equivalents | 99 | - | 99 |
| · | 126 | - | 126 |
| Total Assets | 621 | 33 | 654 |
| Equity and Liabilities Equity attributable to the equity shareholders of the parents Called up share capital | 305 | <u>-</u> | 305 |
| Share premium reserve | 2,600 | _ | 2,600 |
| Other reserve | 242 | - | 242 |
| Retained losses | (3,625) | 33 | (3,592) |
| | (478) | 33 | (445) |
| Non-current liabilities Obligations under finance | | | |
| leases | 10 | - | 10 |
| Convertible loan noted | 269 | - | 269 |
| Other loans | 275 | - | 275 |
| | 554 | - | 554 |
| Current liabilities | | | |
| Trade and other payables Obligations under finance | 537 | - | 537 |
| leases | 8 | - | 8 |
| | 545 | - | 545 |
| Total Equity and Liabilities | 621 | 33 | 654 |



Notes to the Consolidated Financial Statements

for the year ended 31 March 2013 continued

23 Changes in accounting policies – adoption of IFRS continued

The adoption of IFRS results in changes in the accounting policies in the following areas:

a. Business combinations

IFRS 3 Business combinations prohibits merger accounting and the amortisation of goodwill. The standard requires goodwill to be carried at cost with impairment reviews both annually and when there are implications that the carrying value may not be recoverable. IFRS 3 requires certain intangible assets to be recognised at the date of acquisition and to be amortised on a systematic basis over their economic lives.

As required by IFRS 1, goodwill recognised under previous UK GAAP has been tested for impairment at the date of transition to IFRS.

b. IAS 7 Cash flow statements

The cash flow statement, prepared under IAS 7, shows cash flows from operating activities, investing activities and financial activities. No cashflow reconciliations are provided as other than reclassifying the cash flows into new disclosure categories, there are no significant differences between UK GAAP and IFRS cash flow presentation.

Parent Company

The financial statements of the Company have been prepared using IFRS and are the first prepared by the Company on this basis.

As required under the rules the comparatives have been restated under IFRS. This restatement effects only the cashflow statement.

The cash flow statement, prepared under IAS 7, shows cash flows from operating activities, investing activities and financial activities. No cashflow reconciliations are provided as other than reclassifying the cash flows into new disclosure categories, there are no significant differences between UK GAAP and IFRS cash flow presentation.



Corporate Information

Company Secretary and Registered Office

Clive Maudsley FCA

Number 14 Riverview Vale Road Heaton Mersey Stockport Cheshire SK4 3GN

Tel: +44 (0) 207 458 5757 Email: investor@daily.co.uk

Company Number

06172239

Nominated advisers

Sanlam Securities (UK) Limited

Registrar

Computershare Investor Services plc. The Pavilions Bridgwater Road Bristol BS13 8AE

Lawyers

Kuit Steinart Levy LLP 3 St Mary's Parsonage Manchester M3 2RD

Auditor

BDO LLP 3 Hardman Street Manchester M3 3AT

Bankers

Barclays Bank plc. One Churchill Place London E14 5HP



Notice of meeting

Notice is hereby given that the Annual General Meeting of Daily Internet plc will be held on 25 October 2013 at 10.00 am at the Company's registered office at Number 14 Riverview, Vale Road, Heaton Mersey, Stockport, Cheshire, SK4 3GN for the purpose of considering and, if thought fit, passing the resolutions set out below, of which Resolutions 1 to 6 will be proposed as ordinary resolutions and Resolutions 7 and 8 will be proposed as a special resolutions.

In addition, it should be noted that the value of the Company's net assets is now less than half of its called-up share capital. In these circumstances the Directors are required under section 656 of the Companies Act 2006 to consider at a General Meeting of the Company whether any, and if so what, steps should be taken to deal with the situation. In light of the Group's trend of continued improvement and management expectations of future performance, the Directors do not consider it necessary to have any specific resolutions proposed at the Annual General Meeting but the situation will be considered at the end of the Annual General Meeting.

Ordinary Business

To consider and, if thought fit, pass the following resolutions:

- 1. **TO** receive, consider and adopt the Annual Report and Financial Statements for the year ended 31 March 2013, together with the Directors' and Auditors' Reports contained therein.
- 2. TO reappoint Abby Hardoon Adulayavichit as a director who retires by rotation.
- 3. **TO** reappoint Julie Ann Joyce as a director who retires by rotation.
- 4. **TO** reappoint Robert Khalastchy as a director who retires by rotation.
- 5. TO reappoint BDO LLP Chartered Accountants as auditors of the Company and authorise the Directors to fix their remuneration.
- 6. THAT the Directors be generally and unconditionally authorised to allot equity securities (as defined in section 560(1) of the Companies Act 2006 ("the Act")):
 - a. up to an aggregate nominal amount of £59,493 in connection with an offer by way of a rights issue:
 - I. to holders of ordinary shares in proportion (as nearly as may be practicable) to their respective holdings; and
 - to holders of other equity securities as required by the rights of those securities or as the Directors otherwise consider necessary.

but subject to such exclusions or other arrangements as the Directors may deem necessary or expedient in relation to treasury shares, fractional entitlements, record dates, legal or practical problems in or under the laws of any territory or the requirements of any regulatory body or stock exchange; and

b. in any other case, up to an aggregate nominal amount of £244,903 (such amount to be reduced by the nominal amount of any equity securities allotted under resolution 6(a) above in excess of £59,493),provided that this authority shall, unless renewed, varied or revoked by the Company, expire 15 months from the date this resolution is passed or, if earlier, the date of the next annual general meeting of the Company save that the Company may, before such expiry, make offers or agreements which would or might require Relevant Securities to be allotted and the Directors may allot Relevant Securities in pursuance of such offer or agreement notwithstanding that the authority conferred by this resolution has expired.

This resolution revokes and replaces all unexercised authorities previously granted to the Directors to allot Relevant Securities but without prejudice to any allotment of shares or grant of rights already made, offered or agreed to be made pursuant to such authorities.

For the purposes of the resolution: 'Relevant Securities' means:

- shares in the Company other than shares allotted pursuant to: an employee share scheme (as defined by section 1166 of the CA 2006); a right to subscribe for shares in the Company where the grant of the right itself constituted a Relevant Security; or a right to convert securities into shares in the Company where the grant of the right itself constituted a Relevant Security; and
- II. any right to subscribe for or to convert any security into shares in the Company other than rights to subscribe for or convert any security into shares allotted pursuant to an employee share scheme (as defined by section 1166 of the CA 2006). References to the allotment of Relevant Securities in the resolution include the grant of such rights.



Special business

As special business, to consider and, if thought fit, pass the following resolutions,

- 7 **THAT**, subject to the passing of resolution 6, the Directors be given the general power to allot equity securities (as defined by section 560 of the Act) for cash, either pursuant to the authority conferred by resolution 6 or by way of a sale of treasury shares, as if section 561(1) of the Act did not apply to any such allotment, provided that this power shall be limited to:
 - a. the allotment of ordinary shares of £0.005 (0.5 pence) each ("Ordinary Shares") pursuant to options granted to directors, employees and consultants to the Company up to an aggregate nominal value of £22,000;
 - b. the allotment of Ordinary Shares pursuant to the convertible loan note instrument dated 4 January 2012 up to an aggregate nominal value of £50,867 (including interest);
 - the allotment of Ordinary Shares pursuant to warrants granted pursuant to a warrant instruments dated, 21 January 2008 and 4 January 2012 up to an aggregate nominal value of £45,348;
 - d. the allotment of Ordinary Shares to certain lenders, including Abby Hardoon Adulayavichit, by way of capitalisation of loan facility, as renewed on 4th January 2013 up to an aggregate nominal value of £67,500;
 - e. the allotment of equity securities in connection with an offer by way of a rights issue:
 - to the holders of ordinary shares in proportion (as nearly as may be practicable) to their respective holdings;
 and
 - to holders of other equity securities as required by the rights of those securities or as the Directors otherwise consider necessary,

but subject to such exclusions or other arrangements as the Directors may deem necessary or expedient in relation to treasury shares, fractional entitlements, record dates, legal or practical problems in or under the laws of any territory or the requirements of any regulatory body or stock exchange; and

f. the allotment (otherwise than pursuant to resolutions 7(a) to (e) above) of equity securities up to an aggregate nominal amount of £59,493.

The power granted by this resolution will expire 15 months from the date this resolution is passed or, if earlier, the conclusion of the Company's next annual general meeting (unless renewed, varied or revoked by the Company prior to or on such date) save that the Company may, before such expiry make offers or agreements which would or might require equity securities to be allotted after such expiry and the Directors may allot equity securities in pursuance of any such offer or agreement notwithstanding that the power conferred by this resolution has expired.

This resolution revokes and replaces all unexercised powers previously granted to the Directors to allot equity securities as if section 561(1) of the 2006 Act did not apply but without prejudice to any allotment of equity securities already made or agreed to be made pursuant to such authorities.

8 THAT new articles of association in the form produced to the Meeting and initialled for the purposes of identification by the Chairman of the Meeting be adopted in substitution for, and to the exclusion of, all existing articles of association of the Company.

By order of the board

Clive Maudsley Company Secretary 27 September 2013 Registered Office Number 14 Riverview Vale Road Heaton Mersey Stockport Cheshire SK4 3GN



Notes

- 1. Any member entitled to attend and vote at the Annual General Meeting is entitled to appoint one or more proxies who need not be a member of the Company to attend and to vote instead of the member. Completion and return of a form of proxy will not preclude a member from attending and voting at the meeting in person, should he subsequently decide to do so.
- In order to be valid, any form of proxy and power of attorney or other authority under which it is signed, or a notarially certified
 or office copy of such power of attorney, must reach the Company's Registered Office, Number 14 Riverview, Vale Road,
 Heaton Mersey, Stockport, Cheshire, SK4 3GN not less than 48 hours before the time of the meeting or of any adjournment
 of the meeting.
- 3. Pursuant to Regulation 41 of the Uncertificated Securities Regulations 2001 the Company specifies that to be entitled to attend and vote at the meeting (and for the purposes of the determination by the Company of the number of votes they may cast), holders of ordinary shares must be entered on the relevant register of securities by 10.00 am on 23 October 2013. Changes to entries on the relevant register of securities after 11.00am on 23 October 2013 shall be disregarded in determining the rights of any person to attend and vote at the meeting.
- 4. Copies of the service contracts and letters of appointment of each of the Directors of the Company together with the Register of Directors' Interests will be available for inspection at the registered office of the company during usual business hours on any weekday (Saturday and public holidays excluded) and at the place of the Annual General Meeting from at least 15 minutes prior to and until the conclusion of the Annual General Meeting.
- 5. The Directors have no present intention of exercising either the allotment authority under resolution 6 or the disapplication of pre-emption rights authority under resolution 7 other than as required pursuant to the authorities set out in paragraphs (a) to (f) of resolution 6.
- The Annual Report and Financial statements can be downloaded from the investor section of our website at the following location http://www.daily.co.uk/investors/financial-reports.html